


REVIEWED

By Sarah Collins at 12:32 pm, Sep 18, 2023

Worklist: 6497

LAB CASE	<u>ITEM</u>	ITEM TYPE	DESCRIPTION
C2023-1953	2	вск	AM 27 Blood THC Quant by LC-QQQ
C2023-1959	1	ВСК	AM 27 Blood THC Quant by LC-QQQ
C2023-1974	1	UCK	AM 27 Urine Cannabinoids Confirmation by LC-QQQ
C2023-1979	1	ВСК	AM 27 Blood THC Quant by LC-QQQ
C2023-2003	1	ВСК	AM 27 Blood THC Quant by LC-QQQ
C2023-2077	1	UCK	AM 27 Urine Cannabinoids Confirmation by LC-QQQ
C2023-2088	1	UCK	AM 27 Urine Cannabinoids Confirmation by LC-QQQ





AM# 27: Quantitation of THC and Metabolites in Blood and Urine by LC-MS/MS

Extraction Date 9/14/23 Analyst: Anne Nord Plate lot#: 230627 Plate re-test: 12/27/2023

Mobile phase A: 0.1% Formic Acid in LCMS Water Mobile phase B: 0.1% Formic acid in Acetonitrile

MTBE LCMS Methanol Hexane

Blank Blood Lot: 23C57106 Urine Blank: 8423 Column: UCT Selectra DA 100 x 2.1mm 3um

LCMS-QQQ ID: 69679

Pre-Analytic:

☑ 1. Check levels of mobile phases and needle wash refill as needed. Ensure waste is not full.

☑ 2. Ensure correct column is installed and begin mobile phase flow allow to equilibrate ~ 30 minutes.

Analytic:

- ☑ 1. Remove standards, plate, controls, and samples from cold storage. Allow to reach room temperature.
- ☑ 2. Urine hydrolysis: add 1.5 ml urine to blank plate, add 250 ul 1N KOH mix and incubate at 40 degrees for 15 minutes.

Pipette 1000μL (calibrated pipette) blood or 1000μL hydrolyzed urine Pipette ID: K52558G in wells of analytical (standards) plate.

- ☑ 3. Place on shaking incubator at ambient temp., 900rpm for 15 minutes.
- Δ 4. Pipette 500μL 0.1% formic acid in water blood sample, 500 ul saturated phosphate buffer in urine in wells of analytical plate.
- ∑ 5. Place on shaking incubator at ambient temp., 900rpm for 15 minutes.
- ⊠ 6. Transfer 800μL of blood+acid or urine acid mixture to corresponding wells of SLE+ plate.
- ✓ 7. Apply positive pressure for approx. 10-15 seconds (or until no liquid remains on top of sorbent).(Load at 85-100 PSI- Selector to the right) Manifold ID: 66792
- \boxtimes 8. Wait 5 minutes.
- ⊠ 9. Add 2.25mL MTBE. (Add in 3 increments of 750uL)
- \boxtimes 10. Wait 5 minutes.
- ☑ 11. Apply positive pressure for approx. 15 seconds. (10-15 PSI- Selector to the left).
- ≥ 12. Add 2.25mL Hexane. (Add in 3 increments of 750uL)
- \boxtimes 13. Wait 5 minutes.
- ☑ 14. Apply positive pressure for approx. 15 seconds. (10-15 PSI- Selector to the left).
- ☑ 16. Reconstitute in 100µL 100% MeOH and heat seal plate with foil. Place in autosampler and run worklist.

Post-Analytic

- \boxtimes 2. Make any necessary integration changes, Curve weighting of Linear 1/x with r^2 values ≥ 0.98 for each analyte
- \boxtimes 3. RT +/- 3% or 0.100 min, whichever is greater, +/- 20% Accuracy for greater than (+/- 30% for 10ng/ml or less). Ion ratios must be within +/- 20% of the averaged calibrators. SN > 10
- ☑ 5. Did all QCs pass for each analyte? (if not is it describe in comments section)
- ☑ 6. Central File Packet to include: LIMS Worklist, Method Checklist, Calibration and Control Reports

COMMENTS:

	1	2	3	4	5	6
а	cal 1	Internal control urine	2077-1			
b	cal 2	negative blood	2088-1			
С	cal 3	1953-2				
d	cal 4	1959-1				
е	cal 5	1979-1				
f	cal 6	2003-1				
g	cal 7	negative urine				
h	Internal control (blood)	1974-1				

Plate position 3

c2023-___--



Batch results D:\MassHunter\Data\2023\am 27-28\091423\QuantResults\cann.batch.bin

Calibration Last Update 9/15/2023 8:26:00 AM

Instrument **Type** Acq. Method **Sample Position** 69679 QC AM 27 THC quant.m P3-H1

Injection Volume 10 9/14/2023 5:05:48 PM

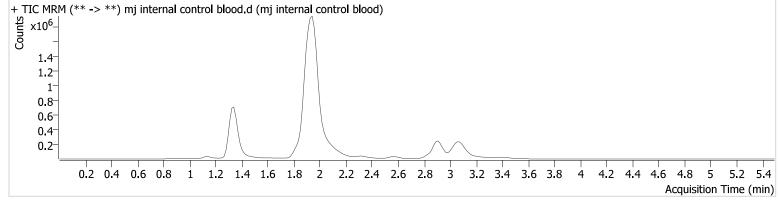
Acq. Date-Time Sample Info.

Data File Sample Operator Comment

mj internal control blood.d mj internal control blood

Anne Nord

Only drugs and concentrations listed on the laboratory report itself are appropriate to be used for interpretation purposes. Any drugs or values included in the notes but not included on the report are used by laboratory personnel to make determinations/reach conclusions within the confines of



Name	RT	Resp.	S/N	Ratio	S/N	ISTD Resp.	Final Conc.
THC-OH	1.334	25835	∞	996.16	∞	2076723	4.197 ng/ml
THC-COOH	1.358	41087	257.9	286.41	∞	555065	14.461 ng/ml
THC	2.926	120835	1739.4	24.93	199.1	995094	4.147 ng/ml



Batch results D:\MassHunter\Data\2023\am 27-28\091423\QuantResults\cann.batch.bin

Calibration Last Update 9/15/2023 8:26:00 AM

Instrument **Type** Acq. Method **Sample Position** 69679 Sample AM 27 THC quant.m

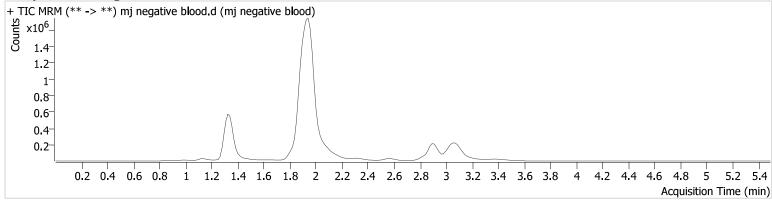
P3-B2 **Injection Volume** 10 9/14/2023 5:12:25 PM

Acq. Date-Time Sample Info.

Data File Sample Operator Comment

mj negative blood.d mj negative blood Anne Nord

Only drugs and concentrations listed on the laboratory report itself are appropriate to be used for interpretation purposes. Any drugs or values included in the notes but not included on the report are used by laboratory personnel to make determinations/reach conclusions within the confines of





D:\MassHunter\Data\2023\am 27-28\091423\QuantResults\cann.batch.bin **Batch results**

Calibration Last Update 9/15/2023 8:26:00 AM

Instrument **Type** Acq. Method **Sample Position** 69679 Sample AM 27 THC quant.m

9/14/2023 6:11:52 PM

P3-G2 10

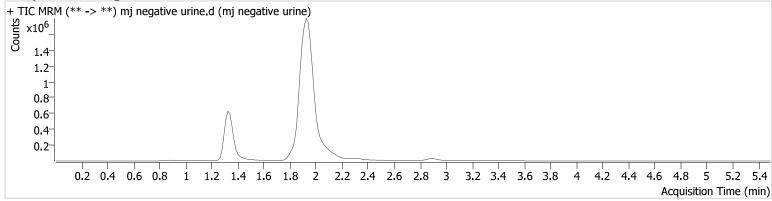
Injection Volume Acq. Date-Time Sample Info.

Data File Sample Operator

Comment

mj negative urine d mj negative urine Anne Nord

Only drugs and concentrations listed on the laboratory report itself are appropriate to be used for interpretation purposes. Any drugs or values included in the notes but not included on the report are used by laboratory personnel to make determinations/reach conclusions within the confines of





D:\MassHunter\Data\2023\am 27-28\091423\QuantResults\cann.batch.bin **Batch results**

Data File

Operator

Comment

Sample

Calibration Last Update 9/15/2023 8:26:00 AM

Instrument **Type** Acq. Method **Sample Position Injection Volume** 69679 Sample AM 27 THC quant.m P3-A2

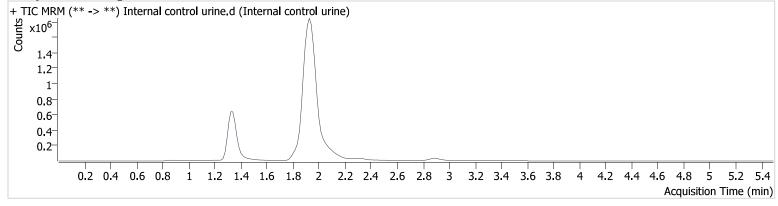
10

Acq. Date-Time 9/14/2023 6:58:07 PM

Sample Info.

Internal control urine d Internal control urine Anne Nord

Only drugs and concentrations listed on the laboratory report itself are appropriate to be used for interpretation purposes. Any drugs or values included in the notes but not included on the report are used by laboratory personnel to make determinations/reach conclusions within the confines of



Name	RT	Resp.	S/N	Ratio	S/N	ISTD Resp.	Final Conc.
THC-OH	1.334	26180	∞	819.64	∞	1983234	4.440 ng/ml
THC-COOH	1.358	33996	966.7	273.14	957.7	465956	14.275 ng/ml
THC	2.911	22803	485.0	23.39	47.4	194173	4.022 ng/ml



Batch results D:\MassHunter\Data\2023\am 27-28\091423\QuantResults\cann.batch.bin

Calibration Last Update 9/15/2023 8:26:00 AM

Instrument **Type** Acq. Method **Sample Position**

Injection Volume

69679 Sample AM 27 THC quant.m

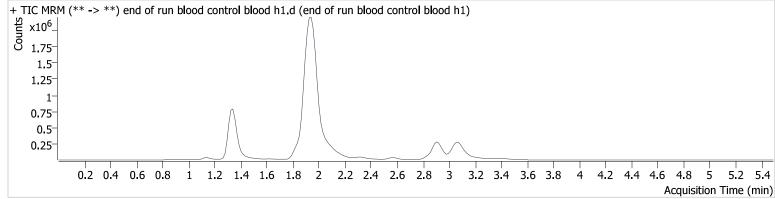
P3-H1 10 9/14/2023 7:04:43 PM

Acq. Date-Time Sample Info.

Data File Sample Operator Comment end of run blood control blood h1.d end of run blood control blood h1

Anne Nord

Only drugs and concentrations listed on the laboratory report itself are appropriate to be used for interpretation purposes. Any drugs or values included in the notes but not included on the report are used by laboratory personnel to make determinations/reach conclusions within the confines of



Name	RT	Resp.	S/N	Ratio	S/N	ISTD Resp.	Final Conc.
THC-OH	1.334	30781	∞	910.44	∞	2247192	4.598 ng/ml
THC-COOH	1.358	4 5170	488.2	283 . 54	598.1	603086	14.614 ng/ml
THC	2.926	137190	∞	23.99	600.2	1153408	4.069 ng/ml

Compound Calibration Report

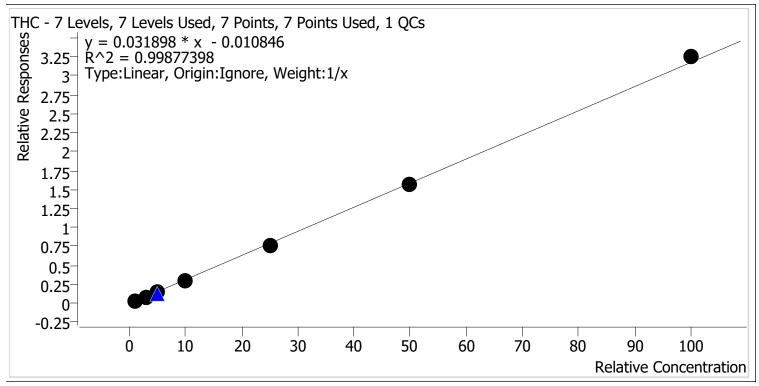


Batch results D:\MassHunter\Data\2023\am 27-28\091423\QuantResults\cann.batch.bin

Last Cal. Update 9/15/2023 8:26 AM

Analyst Name ISP\datastor

Analyte THC Internal Standard THC-d3



Sample	Level	Enabled	Expected Concentration	Final Concentration	Accuracy
mj cal 1	1	~	1.0	1.2	118.3
mj cal 2	2	~	3.0	2.9	97.6
mj cal 3	3	~	5.0	4.7	94.2
mj cal 4	4	~	10.0	9.2	91.7
mj cal 5	5	~	25.0	24.3	97.1
mj cal 6	6	~	50.0	49.4	98.8
mj cal 7	7	~	100.0	102.3	102.3

Compound Calibration Report

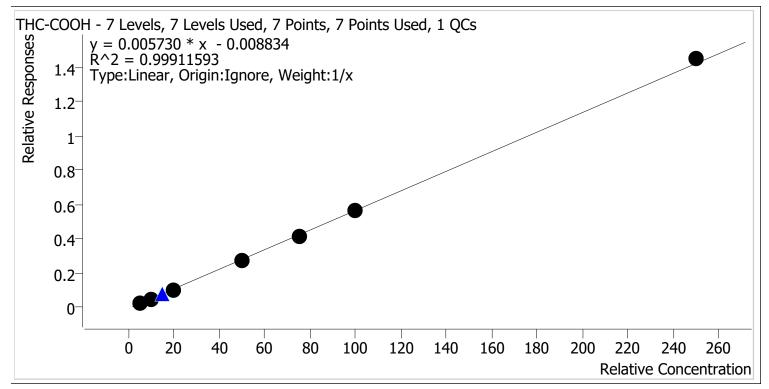


D:\MassHunter\Data\2023\am 27-28\091423\QuantResults\cann.batch.bin **Batch results**

Last Cal. Update 9/15/2023 8:26 AM

Analyst Name ISP\datastor

Analyte THC-COOH Internal Standard THC-COOH-d9



Sample	Level	Enabled	Expected Concentration	Final Concentration	Accuracy
mj cal 1	1	~	5.0	5.6	112.2
mj cal 2	2	~	10.0	9.8	97.8
mj cal 3	3	~	20.0	18.9	94.5
mj cal 4	4	~	50.0	48.4	96.7
mj cal 5	5	~	75.0	73.0	97.3
mj cal 6	6	~	100.0	99.6	99.6
mj cal 7	7	~	250.0	254.8	101.9

Compound Calibration Report

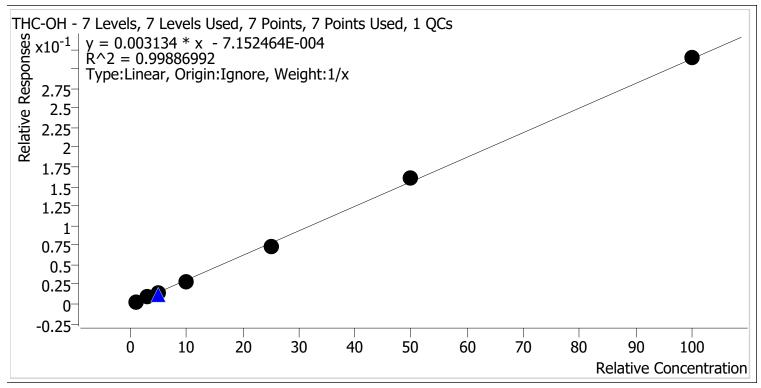


D:\MassHunter\Data\2023\am 27-28\091423\QuantResults\cann.batch.bin **Batch results**

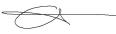
Last Cal. Update 9/15/2023 8:26 AM

Analyst Name ISP\datastor

Analyte THC-OH Internal Standard THC-OH-d3



Sample	Level	Enabled	Expected Concentration	Final Concentration	Accuracy
mj cal 1	1	~	1.0	1.1	110.0
mj cal 2	2	~	3.0	3.0	99.5
mj cal 3	3	~	5.0	4.9	97.1
mj cal 4	4	~	10.0	9.6	96.1
mj cal 5	5	~	25.0	23.4	93.6
mj cal 6	6	~	50.0	51.6	103.3
mj cal 7	7	~	100.0	100.4	100.4



Batch results D:\MassHunter\Data\2023\am 27-28\091423\QuantResults\cann.batch.bin

Calibration Last Update 9/15/2023 8:26:00 AM

Instrument
Type
Acq. Method
Sample Position
Injection Volume

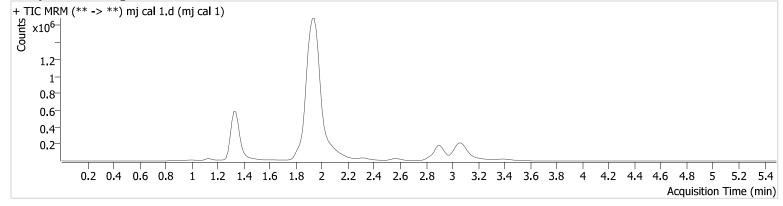
69679 Cal AM 27 THC q

AM 27 THC quant.m P3-A1 10

Acq. Date-Time 9/14/2023 4:19:27 PM **Sample Info.**

Data File Sample Operator Comment mj cal 1.d mj cal 1 Anne Nord

Only drugs and concentrations listed on the laboratory report itself are appropriate to be used for interpretation purposes. Any drugs or values included in the notes but not included on the report are used by laboratory personnel to make determinations/reach conclusions within the confines of the methods.



Name	RT	Resp.	S/N	Ratio	S/N	ISTD Resp.	Final Con	C.
THC-OH	1.334	5502	∞	1060.6 4	∞	2013799	1.100 ng/ml	Low
THC-COOH THC	1.358 2.926	10995 20933	162.8 575.3	307.13 23.85	469.2 135.2	471875 778372	5.608 ng/ml 1.183 ng/ml	



Batch results D:\MassHunter\Data\2023\am 27-28\091423\QuantResults\cann.batch.bin

Calibration Last Update 9/15/2023 8:26:00 AM

Instrument
Type
Acq. Method
Sample Position
Injection Volume

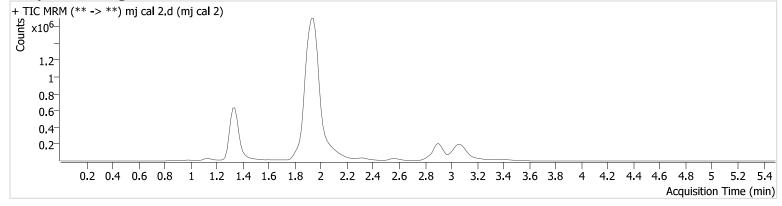
69679 Cal AM 27 THC quant.m

AM 27 II P3-B1 10

Acq. Date-Time 9/14/2023 4:26:14 PM **Sample Info.**

Data File Sample Operator Comment mj cal 2.d mj cal 2 Anne Nord

Only drugs and concentrations listed on the laboratory report itself are appropriate to be used for interpretation purposes. Any drugs or values included in the notes but not included on the report are used by laboratory personnel to make determinations/reach conclusions within the confines of the methods.



Name	RT	Resp.	S/N	Ratio	S/N	ISTD Resp.	Final Con	C .
THC-OH	1.334	17670	∞	866.69	∞	2044747	2.985 ng/ml	Low
THC-COOH	1.358	25220	270.8	314.86	∞	53 4 203	9.782 ng/ml	
THC	2.911	70064	520.5	25.58	212.9	849201	2.927 ng/ml	



Batch results D:\MassHunter\Data\2023\am 27-28\091423\QuantResults\cann.batch.bin

Calibration Last Update 9/15/2023 8:26:00 AM

Instrument
Type
Acq. Method
Sample Position
Injection Volume

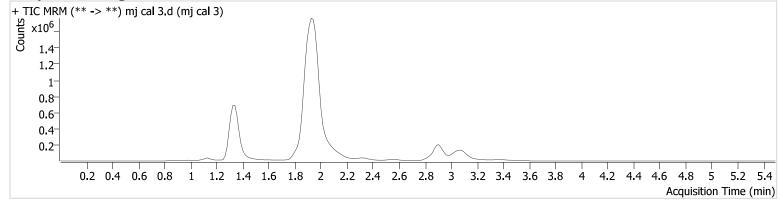
69679 Cal AM 27 THC quant.m

P3-C1 10


Acq. Date-Time 9/14/2023 4:32:50 PM **Sample Info.**

Data File Sample Operator Comment mj cal 3.d mj cal 3 Anne Nord

Only drugs and concentrations listed on the laboratory report itself are appropriate to be used for interpretation purposes. Any drugs or values included in the notes but not included on the report are used by laboratory personnel to make determinations/reach conclusions within the confines of the methods



Name	RT	Resp.	S/N	Ratio	S/N	ISTD Resp.	Final Conc.
THC-OH	1.334	29664	1042.3	831.17	∞	2044942	4.856 ng/ml
THC-COOH	1.358	57397	∞	288.75	∞	577061	18.901 ng/ml
THC	2.911	116953	1854.9	23.90	∞	838991	4.710 ng/ml



D:\MassHunter\Data\2023\am 27-28\091423\QuantResults\cann.batch.bin **Batch results**

Calibration Last Update 9/15/2023 8:26:00 AM

Instrument **Type** Acq. Method **Sample Position**

Injection Volume

69679 Cal AM 27 THC quant.m

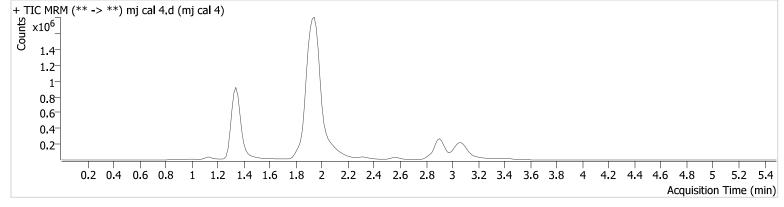
P3-D1 10 9/14/2023 4:39:26 PM

Acq. Date-Time Sample Info.


Data File Sample Operator Comment mj cal 4.d mj cal 4 Anne Nord

Only drugs and concentrations listed on the laboratory report itself are appropriate to be used for interpretation purposes. Any drugs or values included in the notes but not included on the report are used by laboratory personnel to make determinations/reach conclusions within the confines of

the methods



Name	RT	Resp.	S/N	Ratio	S/N	ISTD Resp.	Final Conc.
THC-OH	1.334	61098	∞	878 . 42	∞	2078066	9.608 ng/ml
THC-COOH	1.358	146093	2984.7	275.38	∞	544612	48.360 ng/ml
THC	2.911	266146	3125.3	25.89	544.8	945319	9.166 ng/ml



D:\MassHunter\Data\2023\am 27-28\091423\QuantResults\cann.batch.bin **Batch results**

Calibration Last Update 9/15/2023 8:26:00 AM

Instrument **Type** Acq. Method **Sample Position Injection Volume** 69679 Cal AM 27 THC quant.m

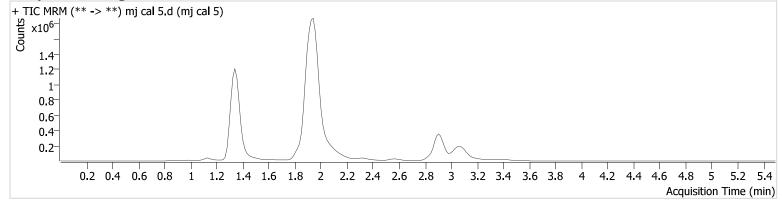
P3-E1 10

Acq. Date-Time 9/14/2023 4:46:02 PM

Sample Info.

Data File Sample Operator Comment mj cal 5.d mj cal 5 Anne Nord

Only drugs and concentrations listed on the laboratory report itself are appropriate to be used for interpretation purposes. Any drugs or values included in the notes but not included on the report are used by laboratory personnel to make determinations/reach conclusions within the confines of the methods



Name	RT	Resp.	S/N	Ratio	S/N	ISTD Resp.	Final Conc.
THC-OH	1.334	144616	4579.0	923.56	∞	1990713	23.404 ng/ml
THC-COOH	1.358	226130	∞	289.89	∞	552597	72.962 ng/ml
THC	2.911	692261	12012.2	25.32	638.3	906442	24.282 ng/ml



Batch results D:\MassHunter\Data\2023\am 27-28\091423\QuantResults\cann.batch.bin

Calibration Last Update 9/15/2023 8:26:00 AM

Instrument
Type
Acq. Method
Sample Position
Injection Volume

Acq. Date-Time

Sample Info.

69679 Cal AM 27 THC qu

AM 27 THC quant.m P3-F1 10

9/14/2023 4:52:38 PM

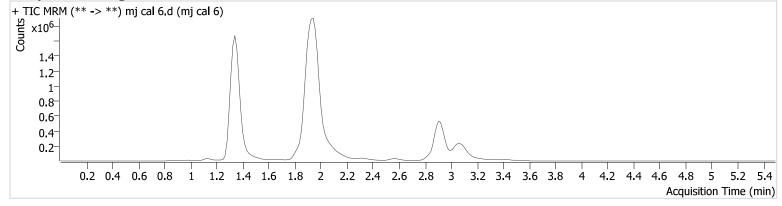
Sample Operator Comment

Data File

mj cal 6.d mj cal 6 Anne Nord

Only drugs and concentrations listed on the laboratory report itself are appropriate to be used for interpretation purposes. Any drugs or values included in the notes but not included on the report are used by laboratory personnel to make determinations/reach conclusions within the confines of

the methods



Name	RT	Resp.	S/N	Ratio	S/N	ISTD Resp.	Final Conc.
THC-OH	1.334	339933	∞	856.11	∞	2109338	51.643 ng/ml
THC-COOH	1.358	297636	6061.9	275.98	2968.9	529817	99.588 ng/ml
THC	2.926	1494181	∞	25.79	2401.7	954520	49.414 ng/ml



Batch results D:\MassHunter\Data\2023\am 27-28\091423\QuantResults\cann.batch.bin

Data File

Sample

Calibration Last Update 9/15/2023 8:26:00 AM

Instrument **Type** Acq. Method **Sample Position** Cal AM 27 THC quant.m

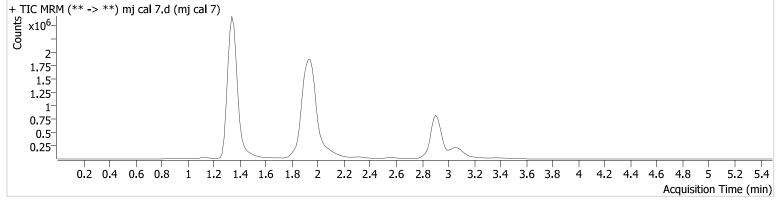
P3-G1 **Injection Volume** 10 9/14/2023 4:59:14 PM

Acq. Date-Time Sample Info.

69679

Operator Comment mj cal 7.d mj cal 7 Anne Nord

Only drugs and concentrations listed on the laboratory report itself are appropriate to be used for interpretation purposes. Any drugs or values included in the notes but not included on the report are used by laboratory personnel to make determinations/reach conclusions within the confines of the methods



Name	RT	Resp.	S/N	Ratio	S/N	ISTD Resp.	Final Conc.
THC-OH	1.334	589481	∞	889.60	∞	1877354	100.404 ng/ml
THC-COOH	1.358	689015	∞	271.34	∞	474829	254.799 ng/ml
THC	2.911	2980439	39275.6	25.88	∞	916242	102.318 ng/ml